UV-A Sensor GUVA-S12GD-C




FeaturesGallium Nitride Based Material
Schottky-type PhotodiodePhotovoltaic Mode Operation
Good Visible Blindness
High Responsivity & Low Dark Current
Ceramic Package



Applications UV-A Lamp Monitoring UV Index Monitoring





Absolute Maximum Ratings

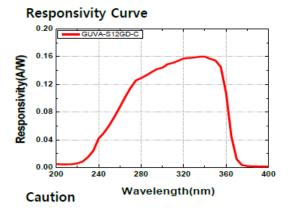
Parameter	Symbol	Min.	Max.	Unit	Remark
Storage Temperature	T _{st}	-40	90	°C	
Operating Temperature	T _{op}	-30	85	°C	
Reverse Voltage	V _{r, max.}		5	V	
Forward Current	I _{f,max.}		1	mA	
Optical Source Power Range	P _{opt}	0.01	100	mW/cm²	UVA Lamp
Soldering Temperature	T _{sol}		260	°C	within 10 sec.

MNotice: apply to us in the case that Optical Source Power is over $100 \text{ m}/\text{m}^2$

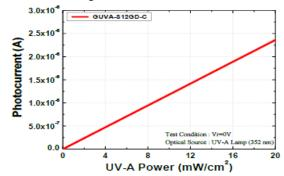
Characteristics (at 25℃)

Parameter	Symbol	Min	Тур	Max	Unit	Test Conditions
Dark Current	l _d			1	nA	Vr = 0.1V
Photo Current	I _{ph}		118		nA	UVA Lamp,
						1mW/cm ²
Temperature Coefficient	Itc		0.08		%/°C	UVA Lamp
Responsivity	R		0.16		A/W	λ = 350 nm, Vr = 0 V
Spectral Detection Range	λ	230		370	nm	10% of R
Active Area			0.076		mm²	
View angle	θ		120		o	Defined as the
						minimum value of
						the maximum angle
						of incidence, as
						measured from the
						normal to the
						detector window, of
						a ray the reaches the
						center of the photo-

					sensitive portion of the detector without being blocked by any portion of the component packaging
UVA irradiation responsivity variation after 50kJ/cm2 of UVA irradiation	tbd	±2	±3	%	Between 340 and 350nm
Nonlinearity	tbd	±1	±2	%	Maximum deviation from a linear behavior evaluated between 1 and 20 mW/cm ²
Responsivity wavelength sensitivity	tbd	0.2		%/nm	Slope of the responsivity curve with respect to wavelength evaluated between 340nm and 350nm

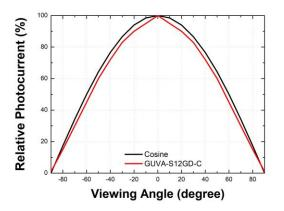


Photocurrent along UV Power



ESD can damage the device hence please avoid ESD.

Viewing angle



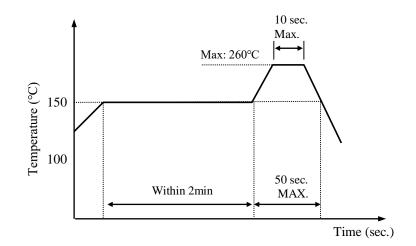
Electrostatic discharge sensitivity

Parameter	Level	Test Conditions
НВМ	HBM 400V Classification : Class 0A	HBM : 250Vto< 500V (Pass 250 and fails 500V)
CDM	CDM:3000V Classification : C6	$\begin{array}{c} \text{CDM}: \text{CLASS IV} \geq 1000\text{V} \\ 3000\text{V} \end{array}$
MSL	MSL 1 Level	Soak : 85℃ 85% RH, 168 hrs

Compliances:

RoHs	Compliant
CoC	A Certificate of Compliance (CoC) or any equivalent document must be issued and accompany each lot in every shipment. A clear statement on the CoC must certify that the parts delivered are compliant to all minimum requirements defined in the present document. The CoC must refer to the name and revision of this present document. Changes to product or components will not be made without prior notification to
NOTIFICATION	 and approval from INO. This includes the following types of changes, but is not limited to: Design changes; Packaging changes; Production process or product composition changes that affect the design and/or production specifications; Change of manufacturing or service facility location; Changes that have a significant impact upon your quality system; Changes to regulatory status (includes environmental compliance status); Product datasheet or specification sheet (including revision) changes Product obsolescence

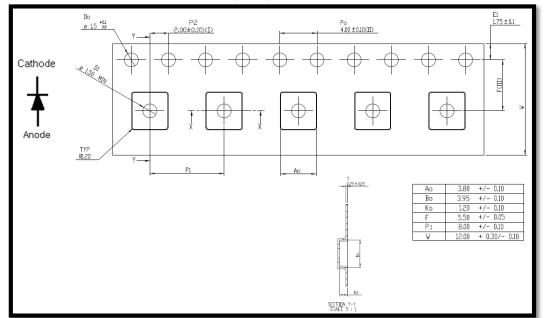
Reflow Soldering Characteristics



Recommended Reflow Soldering Profile

- a. Temperature : Max. 260°C
- b. Time : Max. 10 sec.
- c. Caution : You must put to earth and shield the package from ESD damage.

(eg.: wrist strap or anti-electrostatic gloves)



Emitter Tape & Reel Packaging

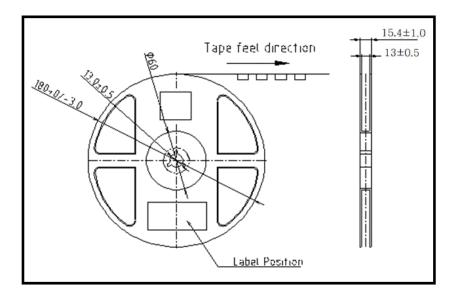


Diagram and Standardization of Reel



- 1) Quantity : 12mm tape with 1,500EA/reel
- 2) Label : Model No., Lot Number, Quantity
- 3) The packing materials such as reel, carrier tape, cover tape and shielding bag are antistatic.

Product Nomenclature & Binning

[Eg.]: <u>UAG- 2308</u> – <u>001</u>

- UAG : Product Model (UVA Detector with SMD 3535)
- 2308 : Product Year and Month (23 : 2023, 08 : August)
- 001 : Consecutive number

Binning: 4W UVA Lamp, Optical power: 1 mW/cm², Iph Average: 118nA, Tolerance: +/- 10%

Bin	Photo current(nA)			
DIII	min	max		
Low	88	106		
Main	107	130		
High	131	159		

• Products are shipped in the main rank section

Handling of Sensors

-. In case of cleaning, use only IPA.

- -. To be kept under clean environment. For more than 3months storage, put in sealed containers.
- -. It should be soldered within 7days after opening a seal.
- -. Use a wrist strap or anti-electrostatic gloves for handling, to protect from a static electricity

and surge.

- -. If you operate it over the absolute maximum ratings, that may cause a permanent damage.
- -. It can be damaged by working environment which is not shielded from a static electricity.
- -. Damaged products show unusual characteristics such as large leakage current, or do not work.

Precaution for Use

- -. Limit access to areas where UV sources are used.
- -. Post warning signs at the entrance to labs or other work areas using UV sources.
- -. Wear protective eyewear and gloves.
- Wear sunglasses that absorb 99-100% of the full UV spectrum.
- Wear clothing that covers the body and shades the face.
- -. Cover arms and neck and limit exposure time
- -. Never look directly at the beam.
- -. Use a manual or electronic shutter to close the beam when the source is not in use.
- -. Use enclosed beam paths where possible.